C-24

STUDY OF ACID CATALYSIS FOR CONDENSATIONOF 4-HYDROXYBENZALDEHYDE WITH ACETONE

Sri Handayani

Chemistry Education, Faculty of Mathematics and Science, Yogyakarta State University

Abstract

In previous research, condensation reaction between 4-hydroxybenzaldehyde and acetone has been done with mol ratio 2:1 using hydrochloric acid as catalyst. Structure elucidation was conducted using FTIRspectrophotometer, 1D and 2DNMR compound of 4-(hydroxy(4proofed that the hydroxyphenyl)methoxy)benzaldehyde was produced instead of 4,4'dihydroxydibenzalacetone. It was predicted that intermolecular reaction of 4hydroxybenzaldehyde compound through acid catalyzed hemiacetal formation involved within the mechanism.

Key words: 4-hydroxybenzaldehyde, hemiacetal, acid catalyst

INTRODUCTION

Introduction

Aldol condensation is intermolecular nucleopilic adition from enolate ion to carbonyl group, resulting β -hydroxy aldehyde. Condensation between aldehyde or acetone with carbonyl groups from different aldehyde or ketone was called as cross aldol condensation. Condensation reaction of aldehyde that has no H α can be occurred as other aldehyde preserve H α while as in its form the dimerization is not possible. A cross aldol condensation will be very useful if there is only one carbonyl compound with H α , thus the reaction would not result mixed reaction product.

According to mechanism of the reaction, aldol condensation is classified in two reaction mechanism types namely enol and enolate mechanism. Enol mechanism occurs in an acidic condition, while the enolate is in a basic condition. Sodium hydroxide as basic catalyzed cross aldol condensation between benzaldehyde derivatives and acetone has been investigated to produce benzalacetone and its derivatives(Handayani & Arty, 2008).Synthesis of two hydroxydibenzalacetones with base catalyst through crossed aldol condensation also reported by Handayani, et al., (2010). Acid catalyst that often to be used in aldol condensation reaction is sulphuric and hydrochloric acid.

Benzalacetone, as a product of crossed aldol condensation still contained H α in high level acidity make it is easyly to be break and become a new nucleophile. The new nucleophile from benzalacetone derivative could attacks other carbonyl through aldol condensation chain reaction to produce dibenzalacetone derivatives. Thus, double crossed aldol condensation reaction beetwen acetone and benzaldehyde in 1: 2 mol ratio will produce dibenzalacetone.

Previous research performed double crossed aldol condensation to produce analogue dibenzalacetone have been reported. Divanillilacetone as one of dibenzalacetone derivatives had been synthesize with hydrochloric acid catalyzed reaction (Sardjiman, 2000), Sulphuric acid catalyzed Claisen Scmidht condensation between benzaldehyde derivatives and

cyclopentanone produced bis-benzylidenecyclopentanone derivatives (Pudjono et al., 2008). In acidic condition, cyclopentanone will forms enol structure and acts as nucleophile that could attacks benzaldehyde derivatives in condensation reaction.

Crossed aldol condensation between acetone and 2-hydroxybenzaldehyde in 1:2 mol ratio produce 2,2'-dihydroxydibenzalacetone in base catalyst, while acetone and 3-hydroxybenzaldehyde in the same mole ratio give 3,3'-dihydroxydibenzalacetone (Handayani et al., 2010). Theoretically, as acetone and 4-hydroxybenzaldehyde are reacted in the same mole ratio will give 4,4'-dihydroxydibenzalacetone as product. On the contrary, in present research, aldol condensation between acetone and 4-hydroxybenzalacetone in 1:2 mol ratio under acid catalyst had produced a new compound instead of 4,4'-dihydroxydibenzalacetone as dibenzalacetone derivative(Handayani, 2012).

The aim of this article is to study the reaction mechanism between 4-hydroxybenzaldehyde and acetone using hydrochloric acid as catalyst that give a new compound. 4-hydroxybenzaldehyde has carbonyl and hydroxyl group, where as acetone has carbonyl group and H α . Based on the existence of nature groups there are four possible reaction that could be happen, namely aldol condensation, crossed aldol condensation, hemiacetal or hemiketal formation.

DISCUSSION

Aldol condensation reaction with acid or base catalyst, generally started with nucleophilic attack from enol or enolate to carbon of carbonyl group an aldehyde or a ketone. These reaction procedure was performed by dissolving 4-hydroxybenzaldehyde in 1:1 (v/v) ethanol : aquadest. Aldehyde was firstly added to the solution to prevent from acetone self aldol condensation. Acetone was added to the solution after 4-hydroxybenzaldehyde perfectly dissolved, then followed by addition of hydrochloric acid as catalyst. The reaction resulted redish purple solid and characterized by FTIR (Fig. 1) dan NMR spectroscopy.

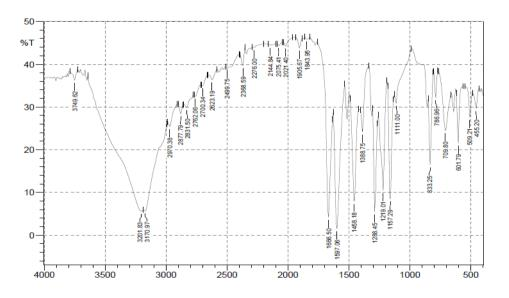


Fig 1. IR spectra of the product synthesis .

Spectroscopy data of the new compound from the reaction between acetone and 4-hydroxybenzaldehyde are : FTIR (KBr) $\upsilon = 3170$ (=CH_{Str}), 1666.5 (C=O), 1597.06 and 1458.1 (C=C aromatic), 1111-1288.45 (COC) cm⁻¹. ¹H NMR (CD₃OD) : $\delta = 5.27$ (1H, s, H2), 6.7 (2H,

d, *J*=8.6 Hz, H3b and H5b), 6.9 (2H, d, *J*=8.6 Hz, H3a and H5a), 7.2 (2H, d, *J*=8.6 Hz, H2b and H6b), 7.7 (2H, d, *J*=8.6 Hz, H2a and H6a), 9.7 (1H, s, H1) ppm; ¹³C NMR (CD₃OD): δ = 104, 115, 116.9, 129, 133.5, 158.9, 165, 130.5, 130.3, 192 ppm (Handayani, 2012).

Identification of functional groups by using an infrared spectrophotometer showed the appearance of absorption at wave numbers of 3201.83 cm⁻¹ of the OH bond, which is conjugated with the phenyl carbonyl at 1666.5 cm⁻¹, C=C aromatic at 1597.06 and 1458.1 cm⁻¹ and COC bonds in 1111 - 1268.45 cm⁻¹. The IR spectra show the characteristic absorptions of the hydroxyl group at the position of the target compound cross aldol condensation reaction proceeds, but the characteristic peak of aldehyde also still exist in the region 2877 and 2870 cm⁻¹ (Pavia et al., 2009).

Characterization number, position and kind of proton and carbon was done using spectropotometer NMR as showed in Fig. 2 and 3 and the data listed in Table 1. Thesinglet peak at 5.27 ppm regions connected to C at 104 ppm, and adjacent with C at 129 ppm. This peak is appeared in a farther upfield area compared to all other protons. The proton shift shows that it is attached to the aliphatic C (H-C). The other singlet peak appeared at the downfield area(9.7 ppm), connected to C at 192 ppm is a typical of the aldehyde group. These protons adjacent to C at 133.5 and 130.3 ppm of aromatic carbon. It is estimated that this proton is came from aldehyde group (CHO) attached to the aromatic ring.

In addition to the two singlet peaks, 4 peaks are doublets with coupling constants J are 8.6 Hz which indicates the aromatic protons. Integration of each doublet peak indicates that each peak has 2 equivalent protons, it is estimated that the synthesized compounds have two aromatic rings. HMBC spectra showed that the protons next to the aldehyde group is the peak at 7.7 ppm. Two proton peaks at 6.7 and 7.2 ppm adjacent to C 158 ppm indicating that the aromatic protons adjacent to the C-OH.

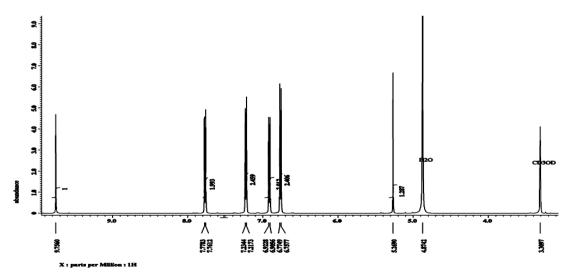


Fig 2. ¹H NMR spectra of the product synthesis (CD₃OD)

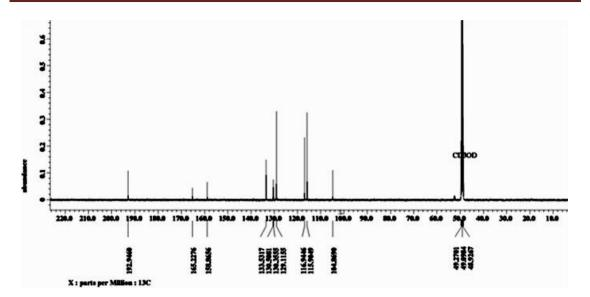


Fig 3. ¹³C NMR spectra of the product synthesis (CD₃OD)

Table 1. NMR (1 H and 13 C) data of the product synthesis (CD ₃ OD)					
No C	δН ррт	Σ H, m, J (Hz)	δС ррт	HMBC (H \rightarrow C)	
1	9.7	-	192	C1a, C2a, C6a	
1a	-	-	130.3	-	
2a, 6a	7.7	2, d, 8.6	133.5	C2a, C6a, C4a, C1	
3a, 5a	6.9	2, d, 8.6	116.9	C1a, C3a, C5a	
4a	-	-	165	-	
2	5.27	1, s	104	C2b, C6b	
1b	-	-	130.5	-	
2b, 6b	7.2	2, d, 8.6	129	C2, C2b, C6b, C1b	
3b, 5b	6.7	2, d, 8.6	115	C4b, C3b, C5b, C1b	
4b	-	-	159	-	

NMR data in Table 1 shows no hydroxyl protons, because it is not always detected, but at 9.7 ppm appear aldehyde proton. In addition, there are only 8 aromatic protons with Jcoupling constant of 8.6 Hz. No protons α and β which haveJ coupling constant around 15-16 Hz of the target compound (1E,4E)-1,5-bis(4-hydroxyphenyl) penta-1,4-dien-3-one (Figure) which indicates the absence of trans alkenes. One proton singlet appeared at 5.2 ppm shows a protons of CH(-OH)(Pavia et al., 2009).

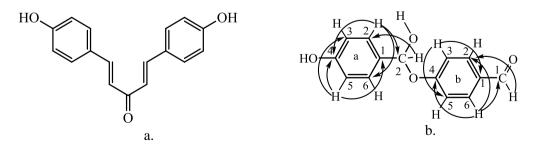


Figure 4.a. Structure of target compound (4,4'-dihydroxydibenzalacetone) b. Structure of synthesized compound based on spectroscopy data.

Targetted structure of compound synthesis is presented in Fig. 4a while the estimated structure with HMBC correlations of new compound synthesized is presented in Fig 4b.¹H and ¹³C NMR. Comparison between new compound synthesized and ChemDraw prediction are presented in Table 2.The data shows the similarity of chemical shift of compound synthesized.Based on these data it is concluded that the new compound synthesized is 4-(hydroxy(4-hydroxyphenyl)methoxy)benzaldehyde.

Synthesis of 4,4'-dihydroxydibenzalacetone is usually performed under acidic conditions. Acid catalyst was used to prevent proton abstraction of the hydroxy group by base catalyst. Hydroxy proton on the phenolic compound is more acidic than alcohol Ka= 10^{-10} - 10^{-8}) so easily dislodged by the presence of a base(Bruice, 2007). However, the use of acid catalyst did not give the expected result. The result provided that acetone and 4-hydroxybenzaldehyde did not give the target compound, i.e. 4,4'-dihydroxydibenzalacetone. Structure elucidation with FTIR and NMR 1D and 2D prove a new hemiacetal compound, i.e. 4-(hydroxy(4-hydroxyphenyl)methoxy)benzaldehyde. Unexpected hemiacetal formation has also been reported in the acetylation reaction of sterical hindered alcohols with vinyl acetate using lipase as catalyst (Högberg et al., 2000).

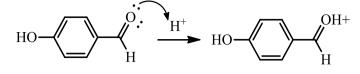
No C	δΗ	(ppm)	δ C (ppm)	
	synthesized	Estimated	synthesized	Estimated chemb
	Compound	Chembiodraw	Compound	iodraw
1	9.7	9.88	192	191
1a	-	-	130.3	129.2
2a, 6a	7.7	7.88	133.5	132.3
3a, 5a	6.9	7.18	116.9	114.8
4a	-	-	165	166.4
2	5.27	6.71	104	107.1
1b	-	-	130.5	133.6
2b, 6b	7.2	7.19	129	127.4
3b, 5b	6.7	6.68	115	116.1
4b	_	_	159	157.4

Table 2. ¹ H and ¹³ C NMR Comparison between synthesized compound and ChemDraw
prediction

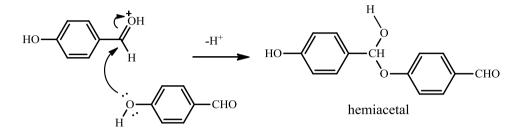
According to structure elucidation data, the resulting material was formed through hemiacetal formation reaction. Hemiacetal is a product that resulted from alcohol addition to an aldehyde with the presence of acid catalyst (Bruice, 2007). In this research, acetone was reacted with 4-hydroxybenzaldehyde—an aldehyde that have hydroxyl group—in acidic condition. Therefore, 4-hydroxybenzaldehyde could be acted as aldehyde or alcohol in hemiacetal formation. Acid catalyst played an important role to lead the reaction by protonating oxygen carbonyl so it more responsive to nucleophil attacks. Reaction of hemiacetal formation occurs between C carbonyl of 4-hydroxybenzaldehyde and OH group of other 4-hydroxybenzaldehyde as the nucleophil.

Reaction mechanism of suggested hemiacetal formation can be delivered on the following schemes:

1. Protonation of oxygen carbonyl by the acid (HCl)



2. Nucleophilic attack to carbon carbonyl



Cross aldol condensation between 4-hydroxybenzaldehyde and cyclopentanone using sulphuric acid catalyst has been reported by Pudjono et al. (2008). Reaction mechanism was through enol mechanism with cyclopentanone acted as the enol. Reaction was performed at reflux temperature with solvent of 2-butanol. Heat treatment was aimed to increase the reagent solubility which was expected to increase the number of collided particle, thus resulting higher yield and more effective reaction. This research have been performed at different reaction temperature and catalyst, which done at 10^oC with catalyst of hydrochloride acid. Acid strength of acid catalyst is different each other. It predicted that hydrochloride acid less able to protonate oxygen carbonyl of acetone to form enol. Acetone could undergoes tautomerisation keto and enol. Acetone tautomere in keto form more stable than enol form, because acetone energy is smaller than propen-2-ol (Figure 5). It means that acetone required less energy to reach equilibrium propen-2-ol. This condition caused acetone in enol form could not act as nucleophile in cross aldol condensation. Therefore, H acid was likely to protonate oxygen carbonyl 4-hidroxyibenzaldehyde leading to induction effect followed by hydroxyl group attack of other 4-hidroxyibenzaldehyde to form a hemiacetal.

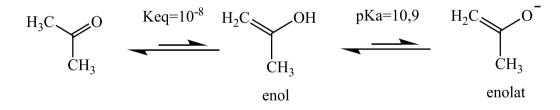


Fig 5. Tautomer keto-enol of acetone

In addition to induction effect, the oxygen carbonyl basicity of 4-hydroxybenzaldehyde compund was also confirmed by the presence of resonance effect (Fig. 6). The resonance in Fig. 6 showed that oxygen carbonyl of 4-hydroxybenzaldehyde carried negative charge. It is strongly suggested that oxygen carbonyl of 4-hydroxybenzaldehyde compound was more base than oxygen carbonyl of acetone, thus acid proton have higher possibility to protonate oxygen carbonyl of 4-hydroxybenzaldehyde.

Proceeding of International Conference On Research, Implementation And Education Of Mathematics And Sciences 2014, Yogyakarta State University, 18-20 May 2014

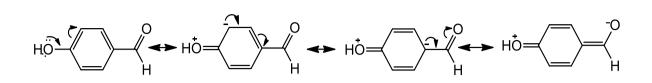
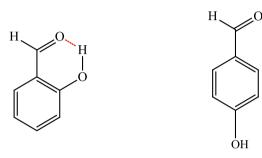
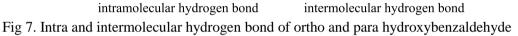


Fig 6. Resonance effect of 4-hydroxybenzaldehyde on oxygen carbonyl basicity





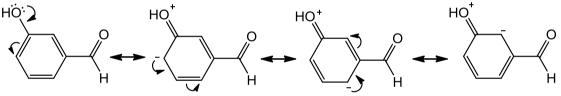


Fig8. Resonance effect of 3-hydroxybenzaldehyde on oxygen carbonyl basicity

Cross aldol condensation between 2-hydroxybenzaldehyde or 3-hydroxybenzaldehyde and acetone to form 2,2'-dihydroxybenzalacetone (IUPAC name:(1E,4E)-1,5-bis(2hydroxyphenyl)penta-1,4-dien-3-one) and3,3'-dihydroxybenzalacetone (IUPAC name: (1E,4E)-1,5-bis(3-hydroxyphenyl)penta-1,4-dien-3-one) using base catalyst at 10°C had been reported (Handayani et al., 2010). Both reactions are easier occur because 2-hydroxybenzaldehyde (ortho) could form intramolecular hydrogen bonding (Figure 7) so it reduces intermolecular attraction compared 3-hydroxybenzaldehyde (meta) or 4-hydroxybenzaldehyde (para). Therefore hydroxyl group at ortho or meta position of benzaldehyde was less reactive compared to hydroxyl group at para position and the hydroxyl group would not interfere the aldol condensation reaction. The resonance of 3-hydroxybenzaldehyde that having hydroxyl group at meta position was showed at Figure 10, which indicated that resonance effect of 3hydroxybenzaldehyde does not influence the basicity of oxygen carbonyl. Based on the explanation above, it can be concluded that hydroxyl group at ortho and meta position does not influence to aldol condensation reaction.

CONCLUSION

Condensation reaction between 4-hydroxybenzaldehyde and acetone (mol ratio 2:1) using hydrochloride acid catalyst does not give the expected compound (i.e. 4,4'-dihydroxydibenzalacetone), but produced a new compound i.e. 4-(hydroxy(4-hydroxyphenyl)methoxy)benzaldehyde. Reaction mechanism of the synthesis was indicated through hemiacetal formation.

REFERENCES

Bruice P Y. (2007). Organic Chemistry (Fifth edit.). USA: Pearson Prentice Hall.

- Handayani, S. (2012). Synthesis of Benzalacetone Analogue Over NaOH-/ZrO2-montmorillonite as Catalyst and Its Antioxidant Activity Test. Gadjah Mada University.
- Handayani, S., & Arty, I. S. (2008). Synthesis of Hydroxyl Radical Scavengers from Benzalacetone and its Derivatives, 19(2), 61–68.
- Handayani, S., Matsjeh, S., Anwar, C. and Atun, S. (2010). Synthesis and activity test as antioxidant of two hydroxydibenzalacetones. In *PACCON2010* (pp. 686–688). Ubon Rachatani, Thailand.
- Högberg, H.-E., Lindmark, M., Isaksson, D., Sjödin, K., Franssen, M. C. R., Jongejan, H., ... de Groot, A. (2000). Formation of hemiacetal esters in lipase-catalysed reactions of vinyl esters with hindered secondary alcohols. *Tetrahedron Letters*, 41(17), 3193–3196. doi:10.1016/S0040-4039(00)00328-2
- Pavia Donald L., Lampman Gary M, Kriz George S, V. J. R. (2009). *Introduction to Spectroscopy* (fourth edi.). Washington: Brooks/Cole.
- Pudjono, Sismindari and Widada, H. (2008). Synthesis of 2,5-bis-(4'hydroxybenzylidene)cyclopentanone and 2,5-bis(4'-chlorobenzylidene) cyclopentanone compounds and Antiproliferative Test to Hela Cells. *Majalah Farmasi Indonesia*, 19(1), 48–55.
- Sardjiman. (2000). Synthesis of some New series of Curcumin Analogues, Antioxidative, Antiinflamatory, Antibacterial Activities and Qualitative-Structure Activity Relationship. Gadjah Mada University.