TH INTERNATIONAL CONFERENCE OF EDUCATION,
RESEARCH AND
INNOVATION

CONFERENCE PROCEEDINGS

SEVILLE (SPAIN) 17-19 NOVEMBER 2014



7TH INTERNATIONAL CONFERENCE OF EDUCATION, RESEARCH AND INNOVATION

CONFERENCE PROCEDINGS

SEVILLE (SPAIN)
17-19 NOVEMBER 2014

Published byIATED Academy
www.iated.org

ICERI2014 Proceedings

7th International Conference of Education, Research and Innovation November 17th-19th, 2014 — Seville, Spain

Edited by

L. Gómez Chova, A. López Martínez, I. Candel Torres IATED Academy

ISBN: 978-84-617-2484-0

ISSN: 2340-1095

Depósito Legal: V-2632-2014

Book cover designed by J.L. Bernat

All rights reserved. Copyright © 2014, IATED

The papers published in these proceedings reflect the views only of the authors. The publisher cannot be held responsible for the validity or use of the information therein contained. Some conference presentations may not be available for publication.

WELCOME INTRODUCTION

Dear ICERI2014 participants,

In this 7th edition of ICERI2014, we are honoured to welcome you all to this international conference that brings together experts from all over the world.

ICERI2014 is a key annual networking platform to discuss the latest trends about education and research in a varied atmosphere. This is an excellent opportunity to acquire new skills and get inspired by listening to innovative approaches in education. We hope you get the best of ICERI2014 thematic sessions, discussions and debates, as well as the poster presentations and exhibition.

This year, it is a pleasure to welcome 600 professionals and experts from all disciplines, representing more than 75 countries.

Academics, researchers, educational scientists and technologists will present and share the most up-to-date information on education and pedagogical innovations.

We hope you take ICERI2014 as an opportunity to exchange ideas and results, to discover different ways of applying new educational technologies and broaden your vision about new ways of teaching and learning.

In addition to your professional experience, Seville will provide you a large offer of cultural and leisure activities to do during your stay here. We really wish you an unforgettable stay in this unique city.

Thank you very much for coming to ICERI2014 and for being part of the education change. We wish you a fruitful conference!

ICERI2014 Organising Committee

ICERI2014 COMMITTEE AND ADVISORY BOARD

Aaron Doering	UNITED STATES	Iavier Martí	SPAIN
Abdulrahman Mirza	SAUDI ARABIA		FRANCE
Abdurrahman Guelbeyaz		Johanna Lindström	FINLAND
Agustín López	·	Johanna Ollila	FINLAND
Ahmed Alwan	UNITED ARAB EMIRATES		GERMANY
Alexander Sobolev	RUSSIAN FEDERATION		SPAIN
Amirah Abdulrazzaq		José Hernández-Morales	MEXICO
Amparo Girós		Jose Luis Bernat	SPAIN
Ana Tomás		Kristi Julian	UNITED STATES
Andrew Amayo	UNITED KINGDOM		ARGENTINA
Anne Omori		Lorena López	SPAIN
Antonio García		Luis Gómez Chova	SPAIN
Antonio Maffei	SWEDEN	Mª Jesús Suesta	SPAIN
Arturo Serrano-Santoyo		Madiha Abdelrazik	EGYPT
Balamuralithara Balakrishnan		Mamello Thinyane	SOUTH AFRICA
Barbara Good	UNITED STATES	•	ESTONIA
Belmiro Gil Cabrito		Maria Porcel	SPAIN
Bryan Eldridge	UNITED STATES	Megan Lawton	UNITED KINGDOM
Cagla Atmaca		Metaxia Pavlakou	UNITED KINGDOM
Carol Ing	CANADA	Miguel Varela	PORTUGAL
Chelo González		Mónica Fernández	SPAIN
Cristina Lozano	SPAIN	Moses Duruji	NIGERIA
David Martí		Naseer Ahmed	UNITED ARAB EMIRATES
Donald Gabard	UNITED STATES	Natalie Mikhaylov	FINLAND
Donata Puntil	UNITED KINGDOM	Norma Barrachina	SPAIN
Eduardo Simões	PORTUGAL	Nuraihan Mat Daud	MALAYSIA
Eladio Duque	SPAIN	Odette Gabaudan	IRELAND
Elena Ors	SPAIN	Olga Smolyaninova	RUSSIAN FEDERATION
Ellen te Pas	NETHERLANDS	Olga Teruel	SPAIN
Eric Jiang	UNITED STATES	Petch Sajjacholapunt	UNITED KINGDOM
Fabrizio Maggi	ITALY	Peter Haber	AUSTRIA
Gabriele Hoeborn	GERMANY	Pochun Li	UNITED KINGDOM
Gary Collins	SOUTH AFRICA	Rajesh Majumdar	INDIA
Gbolagade Adekanmbi	BOTSWANA	Randy Serrett	UNITED STATES
Hanne Wacher Kjaergaard	DENMARK	Rebekka Eckhaus	JAPAN
Harvey Oueijan	LEBANON	Roberta Gentry	UNITED STATES
Hélder Guerreiro	PORTUGAL	Saed Salhieh	SAUDI ARABIA
Ignacio Ballester	SPAIN	Sergio Pérez	SPAIN
Ignacio Candel	SPAIN	Valerie Priscilla Goby	UNITED ARAB EMIRATES
Ina Blau	ISRAEL	Vanja Bevanda	CROATIA
Ismael Serrano	SPAIN	Vasilia Kourtis-Kazoullis	GREECE
Iván Martínez	SPAIN	Veronika Winter	AUSTRIA
Ivan Mota	BRAZIL	William Muirhead	CANADA
Jana Mazancova	CZECH REPUBLIC	Xavier Lefranc	FRANCE
Javier Domenech	SPAIN	Xing Liu	CANADA

CONFERENCE SESSIONS

ORAL SESSIONS, 17th November 2014.

Blended & Flipped Learning
International Projects
Technology in Teaching and Training (1)
Experiences in Research
Meet the Keynote
Language Learning Innovations
Collaborative and Problem Based Learning

Emerging Technologies in Education University-Industry Cooperation (1) Online Assessment Links between Education and Research m-learning Language Learning Experiences New Technologies in Architecture & Urban Planning

Learning and Teaching Technologies and Innovations (1) University-Industry Cooperation (2) Evaluation and Assessment of Student Learning STEM Education Experiences (1) MOOCs: Massive Open Online Courses Technology in Foreign Language Education Experiences in Engineering Education

Blended Learning
Cultural Diversity and Inclusive Learning (1)
Education Management and Leadership in Schools
STEM Education Experiences (2)
Web 2.0 and Social Networking
Technology in Language Learning
Experiences in Engineering and Industrial Design Education

POSTER SESSIONS, 17th November 2014.

Training, Quality and Design in Education

New Trends and Experiences in Education

ORAL SESSIONS, 18th November 2014.

Technology in Teaching and Training (2)

Work Employability (1)

Curriculum Design (1)

Barriers to Learning

New Trends, Challenges and Experiences in Education

Teacher Training in Primary & Secondary Education

Experiences in Business Administration Education

Learning and Teaching Technologies and Innovations (2)

Work Employability (2)

Curriculum Design (2)

Cultural Diversity and Inclusive Learning (2)

The Skill Match Challenge. Evidences from SMART and other successful European projects

Technology in Primary & Secondary Education

Technology in Health Sciences Education

Educational/Serious Games

Entrepreneurship Education

Teacher Training and ICT Skills

Special Education

New Challenges for the Higher Education Area

Experiences in Primary and Secondary Education

Health Sciences Education Experiences (1)

e-learning Experiences

University-Industry Cooperation (3)

Teacher Training

Life-Long Learning

Accreditation and Quality in Education

Pedagogical Methods and Innovations

Health Sciences Education Experiences (2)

Advanced Classroom Applications and Technologies

Labour Market Skill Needs and Challenges for Higher Education Institutions

Pre-service and In-service Teacher Experiences

Adult and Vocational Education

Student Support in Education

Experiences in Undergraduate Education

Global, Social and Legal Issues in Education

POSTER SESSIONS, 18th November 2014.

Challenges in Education and Research

Emerging Technologies in Teaching and Learning

VIRTUAL SESSIONS

Academic Research Projects

Accreditation and Quality in Education

Adult education

Advanced classroom applications and technologies

Assessment of student learning

Blended Learning and Flipped Classroom

Collaborative and Problem-based Learning

Curriculum Design

E-content Management and Development

e-learning experiences

ECTS experiences

Education practice trends and issues

Education, Research and Globalization

Emerging Technologies in Education

Experiences in Post-graduate education

Experiences in Primary and Secondary education

Experiences in Undergraduate education

Global Issues in Education and Research

International Projects

Language Learning Innovations

Learning and Teaching Innovations

Life-long learning

Life-long learning experiences

Links between Education and Research

m-Learning: mobile applications and technologies

Massive Open Online Courses (MOOCs)

New challenges for the Higher Education Area

Pedagogical Methods and Innovations

Research Methodologies

Special education

Student Support in Education

Teacher Training

Technology in Teaching and Learning

University-Industry Cooperation

Virtual Learning Environments (VLE)

Web 2.0 and Social Networking

ABOUT ICERI2014 Proceedings CD

HTML Interface: Navigating with the Web browser

This CD includes all presented papers at ICERI2014 conference. It has been formatted similarly to the conference Web site in order to keep a familiar environment and to provide access to the papers trough your default Web browser (open the file named "ICERI2014.html").

An Author Index, a Session Index, and the Technical Program are included in HTML format on this disk to aid you in finding conference papers. Using these HTML files as a starting point, you can access other useful information related to the conference.

The links in the Session List jump to the corresponding location in the Technical Program. The links in the Technical Program and the Author Index open the selected paper in a new window. These links are located on the titles of the papers and the Technical Program or Author Index window remains open.

Full Text Search: Searching ICERI2014 index file of cataloged PDFs

If you have Adobe Acrobat Reader version 6 or later (www.adobe.com), you can perform a full-text search for terms found in ICERI2014 proceedings papers.

Important: To search the PDF index, you must open Acrobat as a stand-alone application, not within your web browser, i.e. you should open directly the file "ICERI2014.pdf" in the CD with your Adobe Acrobat or Acrobat Reader application.

This PDF file is attached to an Adobe PDF index that allows text search in all PDF papers by using the Acrobat search tool (not the same as the find tool). The full-text index is an alphabetized list of all the words used in the collection of conference papers. Searching an index is much faster than searching all the text in the documents.

To search the ICERI2014 Proceedings index:

- 1. Open the Search PDF pane through the menu "Edit > Advanced Search" or click in the PDF bookmark titled "SEARCH PAPERS CONTENT".
- 2. The "ICERI2014_index.pdx" should be the currently selected index in the Search window (if the index is not listed, click Add, locate the index file .pdx on the CD, and then click Open).
- 3. Type the search text, click Search button, and then proceed with your query.

For Acrobat 9 and later:

- 1. In the "Edit" menu, choose "Search". You may receive a message from Acrobat asking if it is safe to load the Catalog Index. Click "Load".
- 2. A new window will appear with search options. Enter your search terms and proceed with your search as usual.

For Acrobat 8:

- 1. Open the Search window, type the words you want to find, and then click Use Advanced Search Options (near the bottom of the window).
- 2. For Look In, choose Select Index.
- 3. In the Index Selection dialog box, select an index, if the one you want to search is available, or click Add and then locate and select the index to be searched, and click Open. Repeat as needed until all the indexes you want to search are selected.
- 4. Click OK to close the Index Selection dialog box, and then choose Currently Selected Indexes on the Look In pop-up menu.
- 5. Proceed with your search as usual, selecting other options you want to apply, and click Search.

For Acrobat 7 and earlier:

- 1. In the "Edit" menu, choose "Full Text Search".
- 2. A new window will appear with search options. Enter your search terms and proceed with your search as usual.

EVALUATION OF THE EFFICIENCY OF TEACHER TRAINING INSTITUTION IN INDONESIA BY USING DATA ENVELOPMENT ANALYSIS DURING YEAR OF 2011

Mochamad Alip, Handaru Jati

Universitas Negeri Yogyakarta (INDONESIA)

Abstract

The work presented aims to analyze the efficiency of Indonesia *Teacher Training Institutions* in Indonesia in 2011. The study is based on field research and documents executed in four (4) phases: data collection, choice of variables under study, calculations and analysis of results. Data Envelopment Analysis (DEA), which estimates the optimal production frontier is used. The data are processed using the tool OSDEA. As a result the Indonesia *Teacher Training Institutions* efficiency ranking is obtained. It is concluded that there are four (4) *Teacher Training Institutions* efficient and the least efficient of all the analyzed institutions should increase its output to improve its performance.

Keywords: Efficiency, Data Envelopment Analysis, Teacher Training Institutions.

1 INTRODUCTION

In the field of Teacher Training Institutions is important to conduct ongoing assessments to measure how efficient are the processes that take place there. Comparisons between Teacher Training Institutions in terms of their institutional process helps determine how efficient actors are relative to each other, which serves for academic managers to make decisions based on quantitative data. The Teacher Training Institution is an institution of higher education in Indonesia that has been established in twelve cities: Jakarta, Yogyakarta, Semarang, Surabaya, Malang, Bandung, Padang, Medan, Manado, Gorontalo, Makassar, and Singaraja. Institutions of higher education, and nonprofit organizations need to make changes in their organizational structures that lend their decision centers of modern and innovative management techniques that improve resource allocation and effectively contribute to the process of making decisions; able to provide profitability measures with which resources are invested, considering that in those entities, the objectives are not merely economic and profitability concept differs from that used in the business world [1]. Efficiency is one of the important aspects that need to be considered when assessing the management processes university. In this regard academic managers require indicators that allow them to establish relationships or comparisons between the various actors that make up each of the academic units. For this process to be effective, it is important to have a system of evaluation to measure the efficiency of the units. Efficiency is the capacity to produce maximum results with minimum resources [2]. Data Envelopment Analysis (DEA) is also used to assess the efficiency of the 25 best U.S. universities [3] and showed that DEA is the correct method for measuring the efficiency of higher education. DEA method is also used in the calculation of the efficiency of several universities in Norway in 1994, 1995 and 1996 [4]. As such, it is a relative term: to be established by comparing dependencies or a pattern. A method to quantify the efficiency is data envelopment analysis (Data Envelopment Analysis or DEA). This technique has its origins in the article Charnes, Cooper and Rhodes in 1978 [5] and is based on the notion of relative efficiency introduced by Farrell [6]. By virtue of the above, in this work the efficiency of Indonesia Teacher Training Institutions year 2011 is analyzed, using the DEA.

2 OBJECTIVE

Analyze the efficiency of Indonesia *Teacher Training Institutions in 2011*, using the Data Envelopment Analysis.

3 METHODOLOGY

The methodology consists of four phases: In Phase I field research and documentation is performed to obtain the input data and concepts, theories, and background relating to the measurement of efficiency through Data Envelopment Analysis. In phase-II are chosen in response to the data

obtained-the objects of study variables. In phase III the OSDEA computational software tool is used for processing the data. Subsequently, in step IV, the analysis of the results is performed. The input data for the software used in this work are: (1) undergraduate student body, (2) the number of academic staff, (3) the number of administrative staff, (4) university budget, and the output for this work are (5) the number of research funded by university (6) the number of book and journal published by academic staff, (7) the number of publication cited in scopus database journal, (8) the number of granted patent, and (9) the number of social services conducted by academic staff in 2011. All of the data were taken from the Indonesian Accreditation Institutional report prepared by the each university. Efficiency values are calculated using the CCR model developed by oriented Input.

4 ANALYSIS OF RESULT

Table 1 below are the data that were obtained from official sources about the input and output variables needed in the assessment of the efficiency of a university.

Table 1. Data from University Accreditation conducted by National Board Accreditation	1							
in the year of 2011								

Universitas	(1)	(2)	(3)	(4)	(5)	(6)	(7)	(8)	(9)
Universitas Pendidikan GANESHA	10318	434	247	4342540000	144	30	0	1	81
universitas Negeri YOGYAKARTA	29908	1038	454	13511960000	428	43	89	8	228
Universitas Negeri Semarang	26800	1003	767	14912360000	592	105	4	1	378
Universitas NEGERI makassar	22064	891	548	11087330000	271	73	9	1	236
Universitas Negeri Surabaya	23965	860	456	10870540000	306	22	16	12	25
Universitas Negeri Gorontalo	16201	634	414	3371540000	41	85	6	25	264
Universitas Negeri Medan	15473	965	398	4558480000	206	69	18	4	29

Table 1 shows an example of the information obtained in field research and documentary data entry software OS DEA in the columns headed -Variables of input and Variables of output. Calculation to obtain the level of efficiency of the University Education in Indonesia performed using OSDEA software and this software capables in calculating several types of DEA method. Fig 1. is the initial view of the OSDEA software.

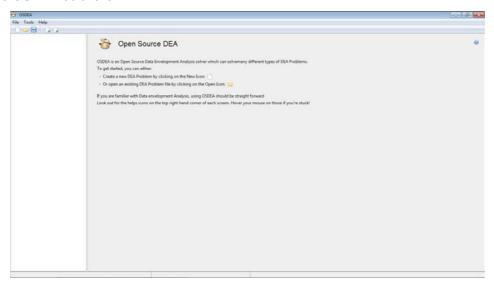


Figure 1 . Open Source DEA (OSDEA)

The nine variables are the base of the calculations, and those are undergraduate student body, the number of academic staff and university budget as an input, and the output for this work are the number of research funded by university, the number of book and journal published by academic staff, the number of publication cited in Scopus database journal, the number of granted patent, and the number of social services conducted by academic staff in 2011. Fig 2 displays the process of DEA calculation by using OSDEA.

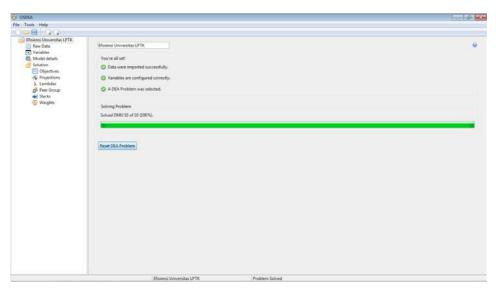


Figure 2. Process with the DEA calculation OSDEA

All university that do not have the level 1 of efficiency should strive to be efficient in a way: reducing inputs while maintaining a constant output (this is an input-oriented approach), increase output while maintaining a constant input. This is an output-oriented approach, or a third model which seeks to reduce input and increase output.

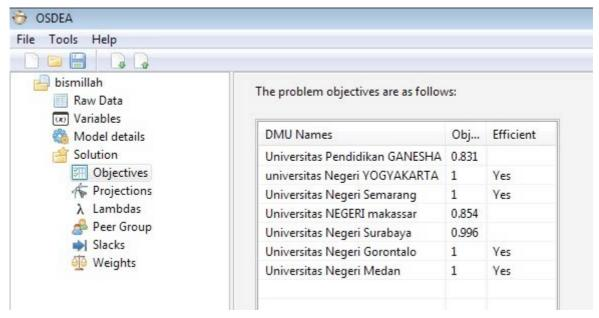


Figure 3. Results of efficiency calculation Process with the DEA

From the calculation results in fig 3. shows that Universitas Negeri Yogyakarta, Universitas Negeri Semarang, Universitas Negeri Gorontalo, and Universitas Negeri Medan are the universities with the highest efficiency rating in Indonesia, by consecutive followed by Universitas Negeri Surabaya, Universitas Negeri Makassar, and Universitas Pendidikan Ganesha.

5 CONCLUSIONS

This paper presents an analysis of efficiency in Indonesia Teacher Training Institutions or universities in the year of 2011, using the Data Envelopment Analysis. The database used contains input variables (undergraduate student body, the number of academic staff, the number of administrative staff, and university budget as an input, and the output for this work) and output variables (the number of research funded by university, the number of book and journal published by academic staff, the number of publication cited in scopus database journal, the number of granted patent, and the number of social services conducted by academic staff) viewed as an output. Using the computational tool OSDEA, a ranking of departments based on efficiency is obtained. In this article the data entered to the software and the results it yields for 2011 are illustrated Five departments are efficient independently of the model used DEA. The most inefficient department with CCR model should increase the level of its output variables to improve its efficiency, since the input variables considered can hardly be controlled in practice. It is concluded that majority of teacher training institutions in Indonesia are already in efficient academic process. It is suggested that further research to quantify the effect of these variables influence the output in increased efficiency.

REFERENCES

- [1] García, J., López, F. y Ruiz, M.(2003).Un análisis de la eficiencia de los Departamentos de la Universidad Politécnica de Cartagena. Estudios de Economía Aplicada. Vol. 1, pp.1-20, 2010
- [2] Sander, B. (1990). Educación, administración y calidad de vida. Santillana: Buenos Aires. Universidad Nacional Experimental Politécnica, Oficina Central de Planificación
- [3] Breu, T.M. & Raab, R.L. (1994). Efficiency and perceived quality of the nation's "top 25†National Universities and National Liberal Arts Colleges: An application of data envelopment analysis to higher education. *Socio-Economic Planning Sciences*, Vol. 28, No. 1, pp. 33-45.
- [4] FÃ,rsund, F.R. & Kalhagen, K.O. (1999). Efficiency and productivity of Norwegian colleges. Memorandum, Department of Economics, University of Oslo.
- [5] Charnes, A., Cooper, W. W. y Rhodes, E. (1978). Measuring the efficiency of decision making units. European Journal of Operational Research 2, 2(6), 429–444.
- [6] Farrell, M. J. (1957). The measurement of productive efficiency. J. Roy. Statit. Soc. Ser. A, III (1957), 253-290.